

2022

Popular Annual Financial Report

Located in San Bernardino, California, the San Bernardino County Employees' Retirement Association (SBCERA) administers the SBCERA pension plan - a cost-sharing multiple-employer defined benefit pension plan (the Plan). As management of SBCERA, we offer readers of SBCERA's financial statements this Popular Annual Financial Report (PAFR). This PAFR is derived from information contained in SBCERA's Annual Comprehensive Financial Report (ACFR) for the year ended June 30, 2022, but does not contain detailed financial information, nor is it presented in a manner to conform to Generally Accepted Accounting Principles. The PAFR does not replace the ACFR, so readers are encouraged to consider the information presented in this report in conjunction with the entire ACFR, which is available at SBCERA.org.

2021-22 IN NUMBERS







(0.1)%
FISCAL YEAR 21-22
NET RATE OF RETURN





8.0%
5-YEAR NET RATE OF RETURN





"SBCERA is committed to efficiently and strategically managing our resources and responsibly funding the Plan now and in the future."

-Debby Cherney, SBCERA Chief Executive Officer

INVESTMENTS

The Board of Retirement maintains sole and exclusive control of all investments of the Plan and is responsible for the establishment of investment objectives, strategies, and policies. The Board is authorized to invest in any form or type of investment deemed prudent in the informed opinion of the Board.

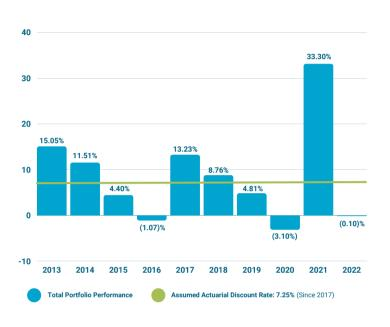
External professional investment management firms manage SBCERA's assets. The investment staff closely monitor the activity of these managers and assist the Board with the implementation of investment policies and long-term investment strategies. The Investment Plan, Policy, and Guidelines establish the investment program goals, asset allocation policies, performance objectives, investment management policies, and risk controls.

For the year ended June 30, 2022, investments provided a rate of return (net of fees) of -0.1%. The Plan's annualized rate of return (net of fees) over the five-year period ended June 30, 2022 was 8.0%. As we've continued to navigate these unprecedented times, we are proud our team has stayed focused on our commitment to our members and employers while strategically planning for the future.

INVESTMENT OVERVIEW

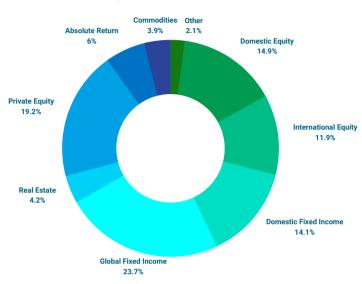
HISTORY OF INVESTMENT PERFORMANCE

FOR 10 YEARS ENDED JUNE 30, 2022 (BASED ON FAIR VALUE)



ASSET ALLOCATION

AS OF JUNE 30, 2022



Note: The "other" category includes percentages 2% and below. These are combined for visual representation purposes.

FAIR VALUE GROWTH OF PLAN ASSETS HELD FOR INVESTMENTS

FOR 10 YEARS ENDED JUNE 30, 2022 (AMOUNTS IN MILLIONS)

2013

2014

2015

2016



2017

2018

2019

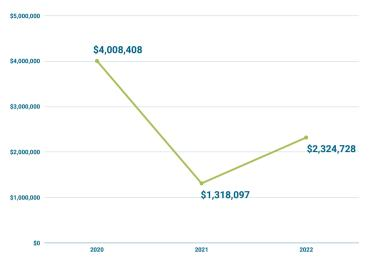
2020

2021

2022

NET PENSION LIABILITY OF PARTICIPATING EMPLOYERS

FOR 3 YEARS ENDED JUNE 30, 2022 (AMOUNTS IN THOUSANDS)





Net Pension Liability of Participating Employers represents the excess of the total pension liability beyond the Plan's fiduciary net position, which equals assets, plus deferred outflows of resources, minus liabilities, minus deferred inflows of resources. It is a measurement of pension liabilities using market assets that provides a consistent and standardized methodology. This measurement increases transparency of the pension liability across all governmental entities.

FUNDED RATIO

(AMOUNTS IN THOUSANDS)

ACTUA VALUA	RIAL TION DATE	(a) ACTUARIAL VALUE OF ASSETS	(b) ACTUARIAL ACCRUED LIABILITY (AAL)	(b-a) UNFUNDED AAL (UAAL)	(a/b) FUNDED RATIO
6/30/2	2020	\$11,133,173	\$14,298,196	\$3,165,023	77.86%
6/30/2	2021	\$12,258,925	\$14,957,436	\$2,698,511	81.96%
6/30/2	2022	\$13,260,596	\$15,630,124	\$2,369,528	84.84%

A funded ratio gives a point-in-time analysis of how assets compare to future liabilities. In other words, the funded ratio percentage tells us how our assets are projected to outlast expenses.

MEMBERSHIP AS OF JUNE 30, 2022

ACTIVE		DEFERRED 9,188	SERVICE RETIREMENT	
		9,100	11,140	
GENERAL	18,768	RETIREES	DISABILITY RETIREMENTS	
SAFETY	2,508	12,821	1,681	
<u> </u>		BENEFICIARIES	TOTAL MEMBERS	
TOTAL	21,276	2,057	45,342	

BENEFITS

FOR THE YEAR ENDED JUNE 30, 2022

BENEFITS
PAID
\$697,452
(AMOUNTS IN THOUSANDS)

REFUNDS PAID \$28,996 (AMOUNTS IN THOUSANDS)

AVERAGE MONTHLY \$4,026

BENEFIT

(RETIREES & BENEFICIARIES)

RETIREE BENEFIT PAYMENTS

This chart shows the average monthly final salary and the average monthly retirement benefit for all current payments.

YEARS OF CREDITED SERVICE	AVERAGE FINAL MONTHLY COMPENSATION	AVERAGE MONTHLY BENEFIT
0-5	\$5,533	\$910
5-10	\$5,087	\$1,603
10-15	\$5,184	\$2,211
15-20	\$5,585	\$3,160
20-25	\$6,080	\$4,354
25-30	\$6,973	\$6,277
30+	\$7,821	\$8,592

Note: The average monthly benefit includes post-retirement Cost-of-Living Adjustments granted according to SBCERA policy and Board approval.



PLAN OVERVIEW

SBCERA was established in 1945 and operates under the provisions of the California County Employees Retirement Law of 1937 (CERL), the California Public Employees' Pension Reform Act of 2013 (PEPRA) and the regulations, procedures, and policies adopted by SBCERA's Board of Retirement (Board).

SBCERA provides retirement, disability, death, and survivor benefits to its members, who are employed by 16 active Plan Sponsors (participating employers), and five withdrawn employers. These include: San Bernardino County, Barstow Fire Protection District, Big Bear Fire Authority, California State Association of Counties, City of Big Bear Lake, City of Chino Hills, Crestline Sanitation District, Department of Water and Power of the City of Big Bear Lake, Hesperia Recreation and Park District, Law Library for San Bernardino County, Local Agency Formation Commission, Mojave Desert Air Quality Management District, SBCERA, San Bernardino County Transportation Authority, South Coast Air Quality Management, and Superior Court of California County of San Bernardino.

San Bernardino, CA

Located in San Bernardino, CA, SBCERA proudly serves 45,000 members, including retirees spread out across 50 states and a dozen countries.

SBCERA BOARD

Fiduciary oversight of SBCERA is vested with the SBCERA Board, which consists of nine voting members and three alternate members. Four members are appointed by the San Bernardino County Board of Supervisors, six members (which include two alternates) are elected by the members of SBCERA (General members elect two members, Safety members elect one member and one alternate, and retired members elect one member and one alternate) and the San Bernardino County Treasurer (County Treasurer) is an ex officio member who has designated one alternate. Board members serve three-year terms, with the exception of the County Treasurer, who serves during their tenure in office. The Board meets monthly. Appointed and retired members of the Board receive compensation for meeting attendance, and all members are reimbursed for necessary business expenses pursuant to California Government Code section 31521. SBCERA's Chief Executive Officer is appointed by the Board, and implements the policies and direction set by the Board.

SBCERA AWARDED FOR 2021 POPULAR ANNUAL FINANCIAL REPORT

The Government Finance Officers Association of the United States and Canada (GFOA) has given an Award for Outstanding Achievement in Popular Annual Financial Reporting to SBCERA for its Popular Annual Financial Report for the year ended June 30, 2021. The Award for Outstanding Achievement in Popular Annual Financial Reporting is a prestigious national award recognizing conformance with the highest standards for preparation of state and local government popular reports. In order to receive an Award for Outstanding Achievement in Popular Annual Financial Reporting, a government unit must publish a Popular Annual Financial Report, whose contents conform to program standards of creativity, presentation, understandability, and reader appeal. An Award for Outstanding Achievement in Popular Annual Financial Reporting is valid for a period of one year only. This is the third year SBCERA has received a Popular Award. We believe our current report continues to conform to the Popular Annual Financial Reporting requirements, and we are submitting it to GFOA to determine its eligibility for another award.

SBCERA was also awarded a Certificate of Achievement for Excellence in Financial Reporting for its Annual Comprehensive Financial Report (ACFR) for the year ended June 30, 2021. This is the 25th consecutive year that SBCERA has achieved this prestigious award.

BOARD MEMBERS

AS OF JUNE 30, 2022

Neal Waner
Board Chair
Administrative Committee
Audit Committee
Executive Committee
Appointed by Board of Supervisors

Michael Kennedy Audit Committee Appointed by Board of Supervisors

Vere Williams Audit Committee Elected by General Members Marc Bracco
Board Vice Chair
Executive Committee
Investment Committee
Elected by Safety Members

Ensen Mason Investment Committee County Treasurer/Ex Officio Member

Harry Hatch Administrative Committee Alternate Elected by Retired Members Jean-Rene Basle
Audit Committee
Investment
Appointed by Board of Supervisors

Janice Rutherford
Administrative Committee
Executive Committee
Appointed by Board of Supervisors

John Johnson Alternate Ex Officio Louis Fiorino
Administrative Committee
Elected by General Members

Dawn Stafford Investment Committee Elected by Retired Members

Jared Newcomer
Investment Committee (Alternate)
Alternate Elected by Safety Members